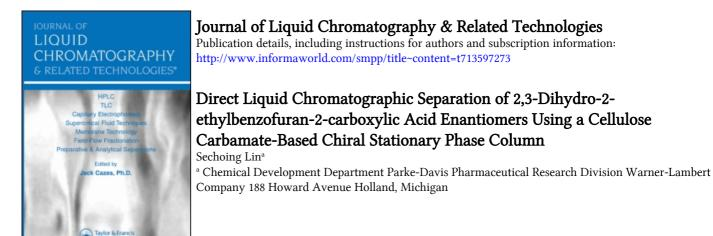
This article was downloaded by: On: 24 January 2011 Access details: Access Details: Free Access Publisher Taylor & Francis Informa Ltd Registered in England and Wales Registered Number: 1072954 Registered office: Mortimer House, 37-41 Mortimer Street, London W1T 3JH, UK



To cite this Article Lin, Sechoing(1995) 'Direct Liquid Chromatographic Separation of 2,3-Dihydro-2-ethylbenzofuran-2carboxylic Acid Enantiomers Using a Cellulose Carbamate-Based Chiral Stationary Phase Column', Journal of Liquid Chromatography & Related Technologies, 18: 13, 2611 — 2619 **To link to this Article: DOI:** 10.1080/10826079508009312

URL: http://dx.doi.org/10.1080/10826079508009312

PLEASE SCROLL DOWN FOR ARTICLE

Full terms and conditions of use: http://www.informaworld.com/terms-and-conditions-of-access.pdf

This article may be used for research, teaching and private study purposes. Any substantial or systematic reproduction, re-distribution, re-selling, loan or sub-licensing, systematic supply or distribution in any form to anyone is expressly forbidden.

The publisher does not give any warranty express or implied or make any representation that the contents will be complete or accurate or up to date. The accuracy of any instructions, formulae and drug doses should be independently verified with primary sources. The publisher shall not be liable for any loss, actions, claims, proceedings, demand or costs or damages whatsoever or howsoever caused arising directly or indirectly in connection with or arising out of the use of this material.

DIRECT LIQUID CHROMATOGRAPHIC SEPARATION OF 2,3-DIHYDRO-2-ETHYL-BENZOFURAN-2-CARBOXYLIC ACID ENANTIOMERS USING A CELLULOSE CARBAMATE-BASED CHIRAL STATIONARY PHASE COLUMN

SECHOING LIN

Chemical Development Department Parke-Davis Pharmaceutical Research Division Warner-Lambert Company 188 Howard Avenue Holland, Michigan 49424

ABSTRACT

Direct liquid chromatographic separation of 2,3-dihydro-2-ethylbenzofuran-2carboxylic acid enantiomers on a commercial cellulose carbamate-based chiral stationary phase column is described. The addition of a small amount of organic acid in the mobile phase is required for the elution and separation of both enantiomers. Better peak shapes are obtained when trifluoroacetic acid is used. The method allows the detection of the undesired (+)-enantiomer down to a level of 0.5 % and can be used to measure the enantiomeric purity of (-)-enantiomer after resolution.

INTRODUCTION

Efaroxan, a chiral compound, has been extensively investigated as a potential anti-diabetic agent (1). 2,3-Dihydro-2-ethylbenzofuran-2-carboxylic acid

2611

Copyright @ 1995 by Marcel Dekker, Inc.

is used in a synthesis of efaroxan (2). It is convenient and cheaper when a resolution is carried out early in a synthesis. The development of an analytical method to measure the enantiomeric purity of the carboxylic acid is required.

A literature survey indicated that resolution of racemic carboxylic acids can be achieved using HPLC chiral stationary phases after conversion of the acids into either esters or amides (3-8). Derivatization procedures have many drawbacks (7-11). Recent efforts have focused on development of direct resolution of carboxylic acids on various chiral stationary phases and examples have been documented (7,8,11-22).

In this communication, the direct HPLC separation of 2,3-dihydro-2ethylbenzofuran-2-carboxylic acid (as shown in Figure 1) is described using a chiral stationary phase column and is compared to derivatization.

EXPERIMENTAL

Apparatus

The liquid chromatographic system consisted of a Hitachi L-6200 intelligent pump, a Micromeritics 728 autosampler and a Valco injector with a 20 μ l loop, a Kratos Spectroflow 757 variable wavelength UV absorbance detector, and a Hitachi D-2000 Chromatointegrator. The analytical column was a Chiralcel OF (250 x 4.6 mm I.D., 10 micron particle size) column and was purchased from Chiral Technologies, Inc, Exton, PA.

Chemicals

Hexane and 2-propanol (HPLC grades) were obtained from EM Science, Gibbstown, NJ. Formic acid (88%) and acetic acid (reagent grade) were purchased

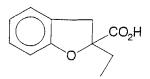


FIGURE 1. The structure of 2,3-dihydro-2-ethylbenzofuran-2-carboxylic acid.

from J.T. Baker Inc., Phillipsburg, NJ. Trifluoroacetic acid (99%) was obtained from Aldrich Chemical Company, Milwaukee, WI. (-)-2,3-Dihydro-2-ethylbenzofuran-2-carboxylic acid, 2,3-dihydro-2-ethylbenzofuran-2-carboxylic acid and the corresponding amide, methyl, 1-propyl, and 1-pentyl esters were prepared at the Parke-Davis Pharmaceutical Research Division, Holland, MI (23).

Chromatographic Conditions

The mobile phase for the amide and esters was hexane/2-propanol. An organic acid modifier, 0.01-0.1 %, was used to separate 2,3-dihydro-2-ethylbenzofuran-2-carboxylic acid enantiomers. These modifiers were trifluoroacetic acid, formic acid or acetic acid. Flow rate was 1.0 mL/min. The UV detection wavelength was 280nm. Sample amount for the enantiomeric purity of (-)-2,3-dihydro-2-ethylbenzofuran-2-carboxylic acid was about 0.11 μ mole. Column void volume was determined by injection of tri-t-butylbenzene (15,24).

RESULTS AND DISCUSSION

The enantiomeric separation of the amide and esters of 2,3-dihydro-2ethylbenzofuran-2-carboxylic acid enantiomers can be achieved using hexane/2propanol as mobile phase. As shown in Table 1, good separation and resolution were observed. However, this system did not separate the parent acid enantiomers.

		·	
Compound	k'1	α	R _s
methyl ester	1.73	2.08	6.95
1-propyl ester	1.20	2.45	6.92
1-pentyl ester	0.99	2.54	6.92
amide	5.46	1.46	3.72

 TABLE 1.
 Enantiomeric Separations for 2,3-Dihydro-2-ethylbenzofuran-2carboxylic Acid Derivatives

 k'_1 is the capacity factor of first eluted enantiomer; α is the stereoselectivity; R_s is the resolution factor.

HPLC conditions: Mobile phase = 2 % 2-propanol in hexane for esters and 10 % 2-propanol in hexane for amide; flow rate = 1.0 mL/min.; detector wavelength = 280 nm; detector sensitivity = 0.01 AUFS; column temperature = room temperature.

 TABLE 2.
 Effect of Trifluoroacetic Acid Modifier on Resolution of 2,3-Dihydro-2-ethylbenzofuran-2-carboxylic Acid Enantiomers

% Modifier	k'ı	α	R _s	
0.01	0.57	8.99	9.59	
0.05	0.55	9.15	9.74	
0.10	0.55	9.07	9.81	

 k'_1 is the capacity factor of first eluted enantiomer; α is the stereoselectivity; R_s is the resolution factor.

HPLC Conditions: Mobile phase = 20 % 2-propanol in hexane with added amount of trifluoroacetic acid modifier; flow rate = 1.0 mL/min.; detector wavelength = 280 nm; detector sensitivity = 0.01 AUFS; column temperature = room temperature.

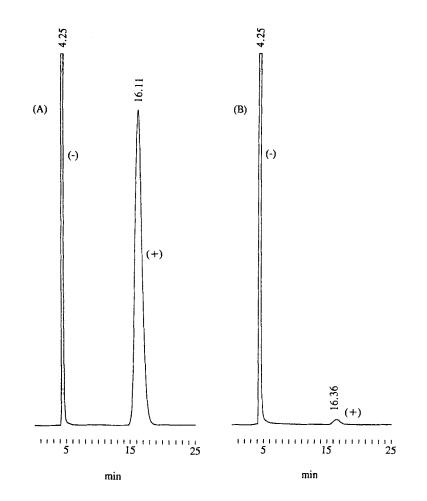


FIGURE 2. Enantiomeric separation of (A) racemic 2,3-dihydro-2-ethylbenzofuran-2-carboxylic acid and (B) (-)-2,3-dihydro-2-ethylbenzofuran-2-carboxylic acid after resolution. Mobile phase = 20% 2-propanol in hexane with 0.10 % trifluoroacetic acid added; flow rate = 1.0 mL/min.; detector wavelength = 280 nm; detector sensitivity = 0.01 AUFS; column temperature = room temperature; sample amount injected = 20 μ g.

The addition of an organic acid to the mobile phase to effect the elution of carboxylic acid containing compounds from a tris-(3,5-dimethylphenyl carbamate) derivative of cellulose and amylose based chiral columns has been reported earlier (15,19). The same strategy was applied in this study. Acetic acid, formic acid and trifluoroacetic acid were each added as a modifier to the mobile phase. In each case, separation of 2,3-dihydro-2-ethylbenzofuran-2-carboxylic acid enantiomers was reasonably good. Nevertheless, moderate tailing of peak shapes were observed associated with the use of both acetic and formic acid. Much improved peak shapes as well as better separation and resolution ($\alpha = 9.07$, $R_s = 9.81$) were seen when the added modifier was trifluoroacetic acid.

The amount of trifluoroacetic acid in the mobile phase was varied to study the concentration effect on the resolution of 2,3-dihydro-2-ethylbenzofuran-2carboxylic acid enantiomers. The results shown in Table 2 indicate there was not a significant change in resolution between 0.01 and 0.1 % of trifluoroacetic acid.

Finally, chromatograms of a racemic sample and a typical sample after resolution are shown in Figure 2. The enantiomers were readily resolved without derivatization. The method has been used to screen a number of chiral agents for large scale resolution. Moreover, the method allows the detection of the undesired (+)-enantiomer down to a level of 0.5 % and has been used routinely to check the enantiomeric purity of (-)-2,3-dihydro-ethylbenzofuran-2-carboxylic acid after resolution.

ACKNOWLEDGEMENTS

I gratefully thank Drs. Donald E. Butler and William T. Suggs for very useful comments and proofreading, and Ms. Virginia Sloothaak for the typing of this manuscript.

REFERENCES

- 1. Chan, S.L.F.; Dunne, M.J.; Stillings, M.R.; Morgan, N.G., The α_2 -Adrenoceptor Antagonist Efaroxan Modulates K_{ATP}^+ Channels in Insulinsecreting Cells, Eur. J. Pharmacol., 204, 41 (1991).
- Edwards, C.R.; Readhead, M.J.; Tweddle, N.J. A Practical Synthesis of 2,3-Dihydro-2-benzofuran-carboxylic Acid: A General Route to 2,3-Dihydrobenzofurans, J. Heterocyclic Chem., 24, 495 (1987).
- 3. Wainer, I.W.; Doyle, T.D., Application of High-Performance Liquid Chromatographic Chiral Stationary Phases to Pharmaceutical Analysis: Structural and Conformational Effects in the Direct Enantiomeric Resolution of α -Methylarylacetic Acid Anti-inflammatory Agents, J. Chromatogr., 284, 117 (1984).
- 4. McDaniel, D.M.; Snider, B.G., Resolution of α -Arylacetic Acid Enantiomers on Two Chiral Stationary Phases, J. Chromatogr., 404, 123 (1987).
- 5. Pirkle, W.H.; McCune, J.E., Improved Chiral Stationary Phase for the Separation of the Enantiomers of Chiral Acids as their Anilide Derivatives, J. Chromatogr., 471, 271 (1989).
- 6. Pirkle, W.H.; Murray, P.G., The Separation of the Enantiomers of A Variety of Non-Steroidal Anti-Inflammatory Drugs(NSAIDS) as their Anilide Derivatives Using A Chiral Stationary Phase, J. Liquid Chromatogr., 13, 2123 (1990).
- 7. Bojarski, J., Chromatography of Enantiomers of 2-Arylpropionic Acids, J. Liquid Chromatogr., 12, 2685 (1989).
- 8. Pirkle, W.H.; Welch, C.J., Chromatographic Separation of Underivatized Naproxen Enantiomers, J. Liquid Chromatogr., 14, 3387 (1991).
- Ader, U; Muschalek, V.; Schneider, M.P., Chromatographic Resolution of Chiral Intermediates in β-Adrenergic Blocker Synthesis on Chiral Stationary Phases, Chirality, 5, 554 (1993).
- 10. Castelnovo, P., Determination of the Enantiomeric Purity of 5,6- and 6,7-Dihydroxy-2-aminotetralins by Chiral HPLC, Chirality, 5, 181 (1993).
- 11. Caccamese, S., Direct High-Performance Liquid Chromatography (HPLC) Separation of Etodolac Enantiomers Using Chiral Stationary Phases, Chirality, 5, 164 (1993).

- 12. Armstrong, D.W.; Rundlett, K.L.; Chen, J.R., Evaluation of the Macrocyclic Antibiotic Vancomycin as a Chiral Selector for Capillary Electrophoresis, Chirality, 6, 496 (1994).
- 13. Ishikawa, A.; Shibata, T., Cellulosic Chiral Stationary Phase under Reversed-Phase Condition, J. Liquid Chromatogr., 16, 859 (1993).
- 14. Hermansson, J.; Eriksson, M., Direct Liquid Chromatographic Resolution of Acidic Drugs using a Chiral α_1 -Acid Glycoprotein Column (Enantiopac[®]), J. Liquid Chromatogr., 9, 621 (1986).
- 15. Okamoto, Y.; Aburatani, R.; Kaida, Y.; Hatada, K., Direct Optical Resolution of Carboxylic Acids by Chiral HPLC on Tris(3,5dimethylphenylcarbamate)s of Cellulose and Amylose, Chem. Lett., 1125 (1988).
- Okamoto, Y.; Aburatani, R.; Kaida, Y.; Hatada, K.; Inotsume, N.; Nakano, M., Direct Chromatographic Separation of 2-Arylpropionic Acid Enantiomers Using Tris(3,5-dimethylphenylcarbamate)s of Cellulose and Amylose As Chiral Stationary Phases, Chirality, 1, 239 (1989).
- 17. Allenmark, S.; Andersson, S., Optical Resolution of Some Biologically Active Compounds By Chiral Liquid Chromatography on BSA-Silica (Resolvosil) Columns, Chirality, 1, 154 (1989).
- Miwa, T.; Miyakawa, T.; Kayano, M., Application of an Ovomucoidconjugated Column for the Optical Resolution of some Pharmaceutically Important Compounds, J. Chromatogr., 408, 316 (1987).
- Okamoto, Y.; Aburatani, R.; Hatada, K., Chromatographic Resolution XXI^{*}. Direct Optical Resolution of Abscisic Acid By High-Performance Liquid Chromatography on Cellulose Tris(3,5-dimethylphenylcarbamate), J. Chromatogr., 448, 454 (1988).
- 20. Chan, K.Y.; George, R.C.; Chen, T.M.; Okerholm, R.A., Direct Enantiomeric Separation of Terfenadine and its major Acid Metabolite By High-Performance Liquid Chromatography, and the lack of Stereoselective Terfenadine Enantiomer Biotransformation in Man, J. Chromatogr., 571, 91 (1991).
- Bettoni, G.; Ferorelli, S.; Loiodice, F.; Tangari, N.; Tortorella, V.; Gasparrini, F.; Misiti, D.; Villani, C., Chiral α-Substituted α-Aryloxy Acetic Acids: Synthesis, Absolute Configuration, Chemical Resolution, and Direct Separation by HPLC, Chirality, 4, 193 (1992).

CARBOXYLIC ACID ENANTIOMERS

- Castellani, L.; Federici, F.; Sinibaldi, M.; Messina, A., Direct Resolution of Organic Acid Enantiomers on a novel Polymer-based Stationary Phase, J. Chromatogr., 602, 21 (1992).
- 23. The derivative amide and esters were produced using standard reactions by Ms. Punam Giri at Parke-Davis.
- 24. Pirkle, W.H.; Welch, C.J., A Convenient Void Volume Marker for Several Chiral HPLC Columns, J. Liquid Chromatogr., 14, 1 (1991).

Received: December 9, 1994 Accepted: April 10, 1995